National curriculum tests



Mathematics Paper 3: reasoning

First name				
Middle name				
Last name				
Date of birth	Day	Month	Year	
School name				

SAMPLE BOOKLET Published July 2015

This sample test indicates how the national curriculum will be assessed from 2016. Further information is available on GOV.UK at **www.gov.uk/sta**.





[BLANK PAGE]



Instructions

You **may not** use a calculator to answer any questions in this test.

Questions and answers

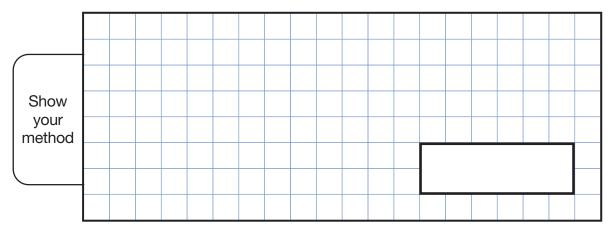
You have **40 minutes** to complete this test.

Follow the instructions for each question.

Work as quickly and as carefully as you can.

If you need to do working out, you can use the space around the question. Do not write over any barcodes.

Some questions have a method box like this:



For these questions you may get a mark for showing your method.

If you cannot do one of the questions, **go on to the next one**. You can come back to it later, if you have time.

If you finish before the end, **go back and check your work**.

Marks

The number under each line at the side of the page tells you the maximum number of marks for each question.



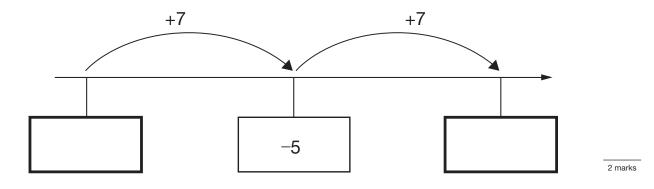
Here is a diagram for sorting numbers.

Write **one number** in each box.

One is done for you.

	multiple of 5	not a multiple of 5
multiple of 3	30	
not a multiple of 3		

Here is part of a number line.





2

Look at this number.

23,451.96

Write the **digit** that is in the hundreds place.

Write the **digit** that is in the hundredths place.

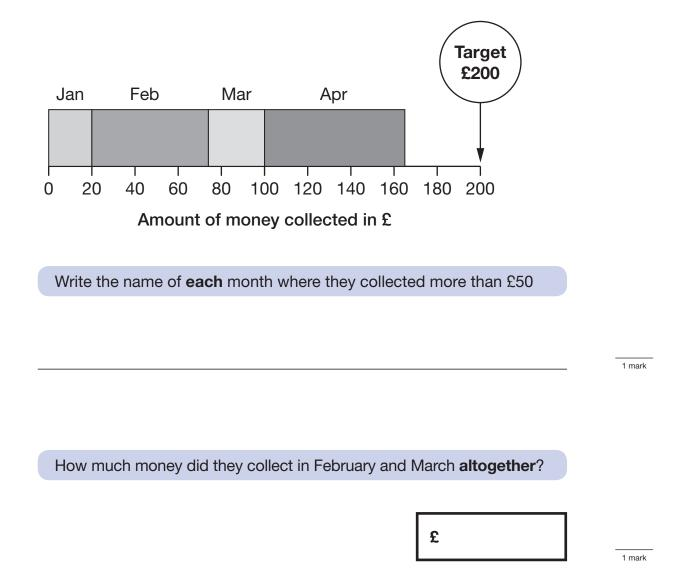
1 mark

1 mark



A school plans to collect £200 between January and May.

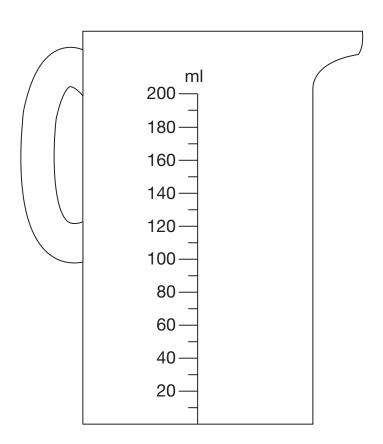
This chart shows how much they collected by the end of April.





Chen pours 165 millilitres of milk into a measuring jug.

Draw an arrow on the jug to show the level of the milk.

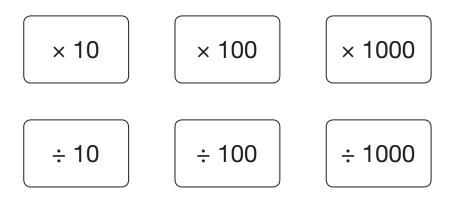


1 mark

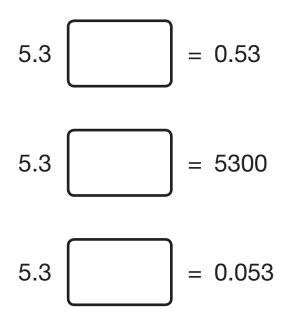


5

Here are six cards.



Use a card to complete each calculation.





Write the number 53,148 in words.

7

1 mark

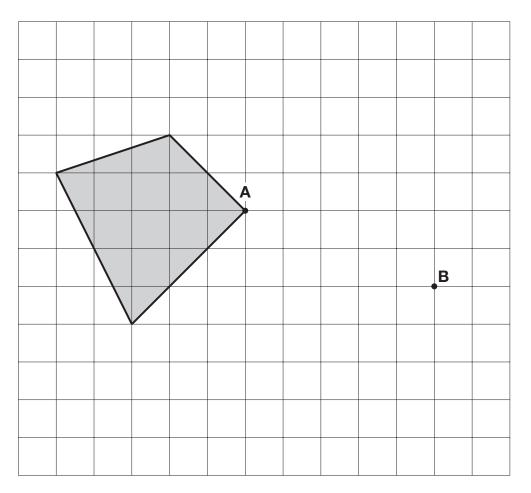


Here is a shaded shape on a grid.

The shape is translated so that point **A** moves to point **B**.

Draw the shape in its new position.

Use a ruler.





The mass of a 10p coin is 6.5g.

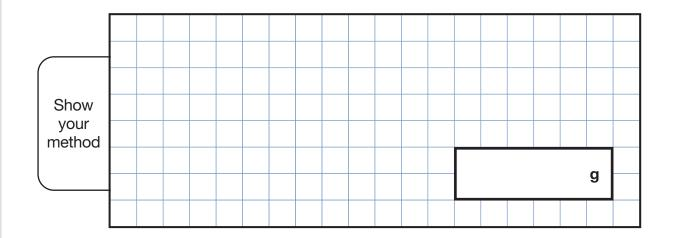
The mass of a 5p coin is half the mass of a 10p coin.

What is the mass of these six coins altogether?









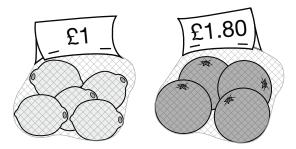
2 marks



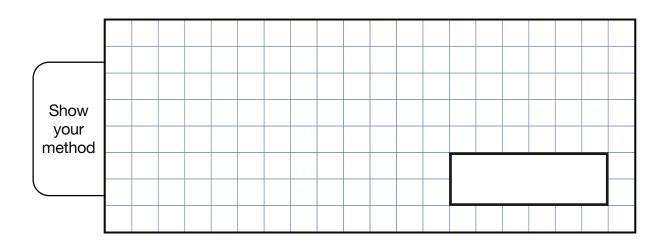
Page **11** of **24**

A bag of 5 lemons costs £1

A bag of 4 oranges costs £1.80



How much **more** does one orange cost than one lemon?



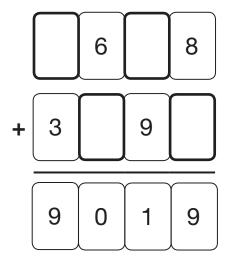
2 marks



10

Write the four missing digits to make this **addition** correct.

11



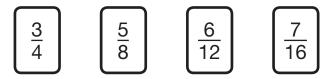


Two decimal numbers add together to equal 1


One of the numbers is 0.007

What is the other number?

13 Here are four fraction cards.



Use any three of the cards to make this correct.



1 mark

1 mark

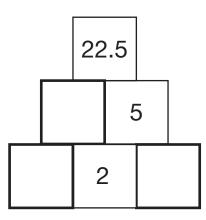


Here is a number pyramid.


14

The number in a box is the **product** of the two numbers below it.

Write the missing numbers.







•

• • 1 mark

Lara chooses a number less than 100

.

She divides it by 3 and then subtracts 11

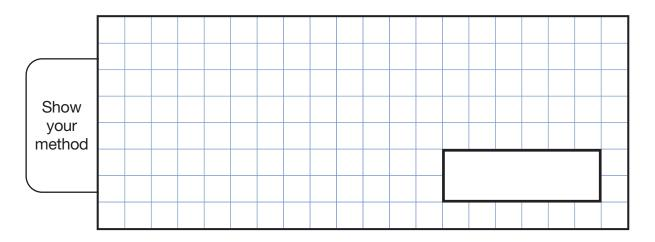
She then divides this result by 2

Her answer is 10.5

15

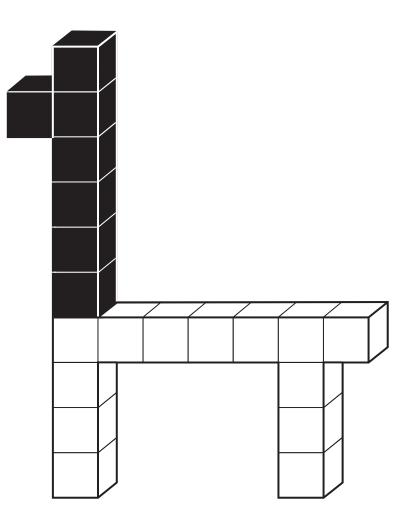
16

What was the number she started with?





This model is made with 20 cubes.



What **percentage** of the cubes in the model is black?



1 mark



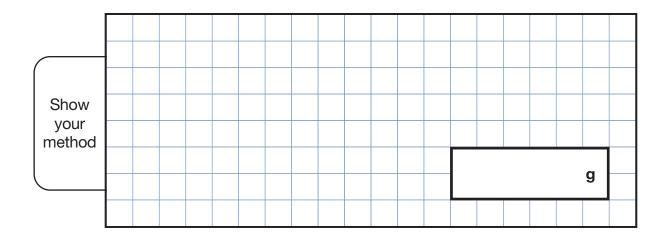
17

Here are the ingredients for chocolate ice cream.

[
cream	400 ml	
milk	500 ml	
egg yolks	4	
chocolate	120 g	
sugar	100g	

Stefan has only 300ml of cream to make chocolate ice cream.

How much chocolate should he use?

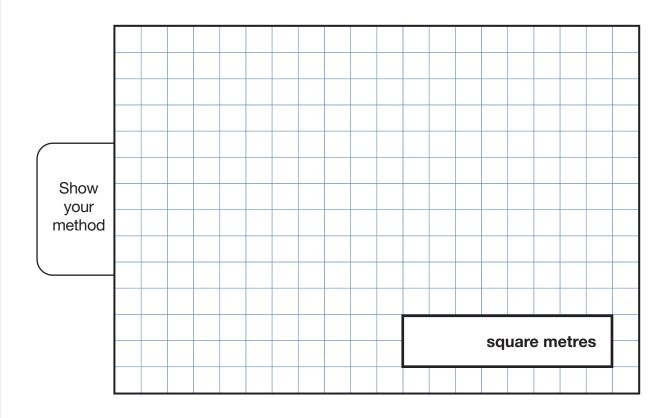




The area of a rugby pitch is 6,108 square metres.

A football pitch measures 112 metres long and 82 metres wide.

How much larger is the area of the football pitch than the area of the rugby pitch?

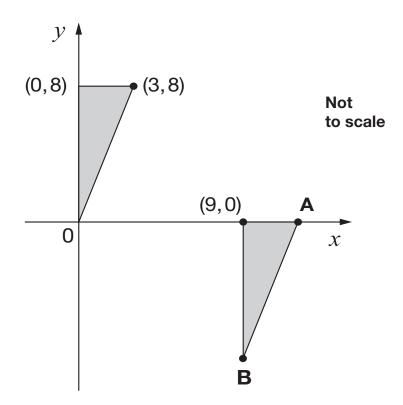


3 marks

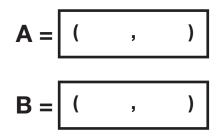


19

Here are two **identical** shaded triangles on coordinate axes.



Write the coordinates of points A and B.



2 marks



Page **20** of **24**

[END OF TEST]



[BLANK PAGE]



[BLANK PAGE]





Sample key stage 2 mathematics paper 3: reasoning Electronic PDF version product code: STA/15/7324/e ISBN: 978-1-78315-742-6

For more copies

Additional printed copies of this booklet are not available. It can be downloaded from www.gov.uk/government/publications.

© Crown copyright and Crown information 2015

Re-use of Crown copyright and Crown information in test materials

Subject to the exceptions listed below, the test materials on this website are Crown copyright or Crown information and you may re-use them (not including logos) free of charge in any format or medium in accordance with the terms of the Open Government Licence v3.0 which can be found on the National Archives website and accessed via the following link: www.nationalarchives.gov.uk/doc/open-government-licence. When you use this information under the Open Government Licence v3.0, you should include the following attribution: 'Contains public sector information licensed under the Open Government Licence v3.0' and where possible provide a link to the licence.



Exceptions - third-party copyright content in test materials

You must obtain permission from the relevant copyright owners, as listed in the '2016 sample tests copyright report', for re-use of any third-party copyright content which we have identified in the test materials, as listed below. Alternatively you should remove the unlicensed third-party copyright content and/or replace it with appropriately licensed material.

Third-party content

These materials contain no third-party copyright content.

If you have any queries regarding these test materials contact the national curriculum assessments helpline on 0300 303 3013 or email assessments@education.gov.uk.

